

# 2015 Annual Report

# 2015 Financials

#### Revenue

| Contributions for Grants     | \$959,579   |
|------------------------------|-------------|
| Memberships                  | 233,735     |
| Annual Fund and Sponsorships | 207,124     |
| Endowment Payout             | 166,008     |
| Contributions to Endowment   | 46,925      |
| Net Investment Changes*      | (222,657)   |
| Interest & Other Income      | 9,550       |
| Total Revenue                | \$1,400,264 |

#### Expenses

Net Assets

End of Year

**Beginning of Year** 

Change in Net Assets

| Grant Making                    | \$884,750   |
|---------------------------------|-------------|
| Programs & Events               | 417,276     |
| Membership Management & General | 159,587     |
| Fundraising                     | 40,081      |
| Total Expense                   | \$1,501,694 |

# Fundraising 2015



### Financial Strength as of Dec. 31, 2015

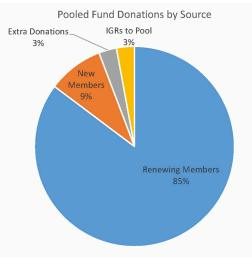
| Working Capital       | \$405,885   |
|-----------------------|-------------|
| Board Quasi Endowment | \$588,740   |
| Endowment             | \$2,879,296 |

# Pooled Fund 2016 - \$500,500

\$4,688,137

4,586,707

\$(101,430)

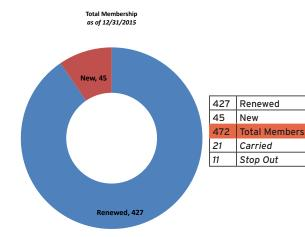


\*Net Investment Changes includes the \$166,008 Endowment Payout as well as a net loss of \$56,649 in our Endowment and Quasi Endowment accounts managed by Seattle Foundation.

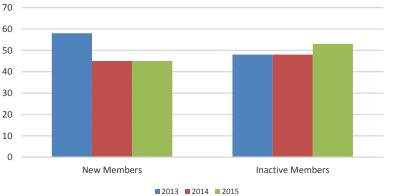


# 2015 Annual Report

### Membership 2015 - 472 Paid Members



Membership Recruitment and Retention



# Leadership

## Board of Directors 2016

Cherry McGee Banks, Secretary Christine Charbonneau Grace Chien, Vice Chair Kathleen Edwards, Treasurer Barbara Fielden, ex-officio Carrie George Jodi Green Molly Hanlon Kate Janeway Martha Kongsgaard, Chair Bo Lee Carol Lewis Diankha Linear Donna Lou Beth McCaw, *ex-officio* Patti Meyers Laura Midgley Mary K. Stevens Susanna Tull

### Staff 2016

Laura Ciotti, Grant Programs Manager Megan Davies, Director of Communications & Programs Morgan Dawson, Office Coordinator Emily Feicht, Director of Operations & Membership Beth McCaw, President Kathy Wehle, Chief Financial Officer

## Committee Leaders 2015-2016

Electa Anderson, *Member Engagement* Erin Barry, *International Partner Grant* Michelle Czech, *Impact Assessment* Ann Dawson, *Pooled Fund Grant* Barbara Fielden, *Cabinet* Rosalie Gann, *Discovery Days*  Sharon Hammel, *Member Engagement* Kris Kaminishi, *Pooled Fund Grant* Linda Lewis, *Impact Assessment* Amy Michael, *Discovery Days* Kay Stimson, *Pooled Fund Grant* 

### Corporate Partners and Sponsors 2015





JPMORGAN CHASE & CO.

Lewis Greenwood Foundation



SEATTLE

FOUNDATION



FOSTER PEPPER